
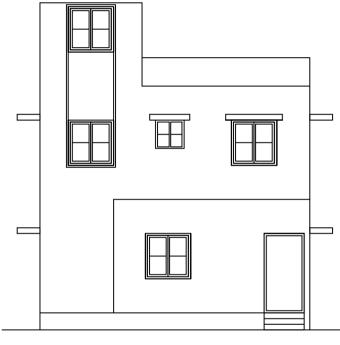


GROUND FLOOR PLAN







FRONT ELEVATION

Block :A1 (RESIDENTIAL BUILDING)

Floor Name	Total Built Up Area (Sq.mt.)	Deductions (Area in Sq.mt.)		Proposed FAR Area (Sq.mt.)	Total FAR Area (Sq.mt.)	Tnmt (No.)
	Alea (Sq.mt.)	StairCase	Parking	Resi.	(54.m.)	
Terrace Floor	15.26	15.26	0.00	0.00	0.00	00
First Floor	69.40	0.00	0.00	69.40	69.40	01
Ground Floor	69.40	0.00	30.34	39.06	39.06	01
Total:	154.06	15.26	30.34	108.46	108.46	02
Total Number of Same Blocks :	1					
Total:	154.06	15.26	30.34	108.46	108.46	02

SCHEDULE OF JOINERY:

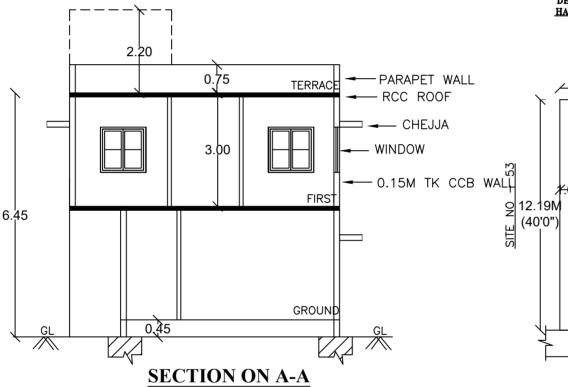
BLOCK NAME	NAME	LENGTH	HEIGHT	NOS
A1 (RESIDENTIAL BUILDING)	D2	0.75	2.10	03
A1 (RESIDENTIAL BUILDING)	D1	0.90	2.10	05
A1 (RESIDENTIAL BUILDING)	D	1.06	2.10	02

SCHEDULE OF JOINERY:

BLOCK NAME	NAME	LENGTH	HEIGHT	NOS	
A1 (RESIDENTIAL BUILDING)	W2	0.76	1.20	03	
A1 (RESIDENTIAL BUILDING)	W1	1.20	1.20	10	
LIGHDUA TALLA FAR DIAL AL (DECIDENTIAL DUU DINC)					

UnitBUA Table for Block :A1 (RESIDENTIAL BUILDING)

FLOOR	Name	UnitBUA Type	UnitBUA Area	Carpet Area	No. of Rooms	No. of Tenement
GROUND FLOOR PLAN	SPLIT 1	FLAT	27.89	24.57	4	1
FIRST FLOOR PLAN	SPLIT 2	FLAT	55.38	50.36	6	1
Total:	-	-	83.27	74.93	10	2



Block USE/SUBUSE Details

Block Name	Block Use	Block SubUse	Block Structure	Block Land Use Category
A1 (RESIDENTIAL BUILDING)	Residential	Apartment	Bldg upto 11.5 mt. Ht.	R
Required Po	arking(Table	7a)		

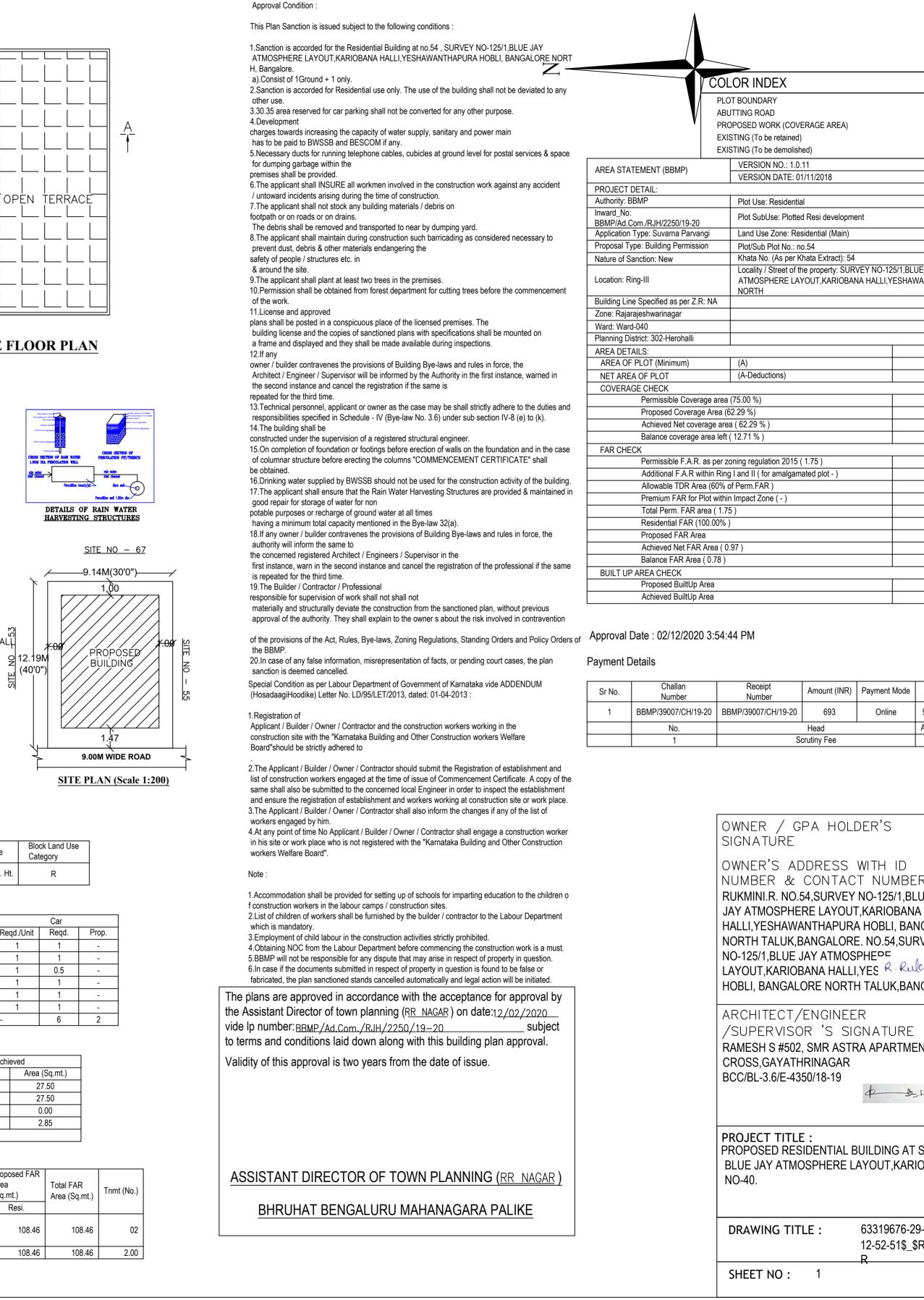
Block	Туре	SubUse	Area	Ur	nits		С
Name	туре	Subuse	(Sq.mt.)	Reqd.	Prop.	Reqd./Unit	Re
			> 0	4	-	1	
			> 0	10	-	1	
A1 (RESIDENTIAL	Residential	Residential Bldg	0 - 50	2	-	1	(
BUILDING)			50 - 225	1	-	1	
			50 - 225	1	-	1	
			> 0	100	-	1	
	Total :		-	-	-	-	

Parking Check (Table 7b)

Γ	Vehicle Type	Re	eqd.	Achieved		
	venicie Type	No.	Area (Sq.mt.)	No.	Area (Sq.mt.)	
	Car	6	82.50	2	27.50	
	Total Car	6	82.50	2	27.50	
Γ		-	41.25	0	0.00	
	Other Parking	-	-		2.85	
F	Total		123.75	30.35		

FAR & Tenement Details

Block	No. of Same Bldg	Total Built Up Area (Sq.mt.)	Deductions (A	rea in Sq.mt.)	Proposed FAR Area (Sq.mt.)	Total FAR Area (Sq.mt
	-		StairCase	Parking	Resi.	
A1 (RESIDENTIAL BUILDING)	1	154.06	15.26	30.34	108.46	108.4
Grand Total:	1	154.06	15.26	30.34	108.46	108.4



This is a system generated drawing as per the soft copy submitted by the Architect/ License Engineer

	SCALE :	1:100
e jay Anthapura h	obli, Bangalo	RE
	1	0.MT. 11.42
		11.42 83.56
		69.40 69.40
		14.16
	1	94.98 0.00 0.00
	1	0.00 94.98
	1	08.46 08.46
		08.46 86.52
		54.06
	I	54.06
Transaction Number	Payment Date 01/30/2020	Remark
9764590397 Amount (INR)	10:46:17 PM Remark	-
693	-	
R :		
JE		
GALORE		
VEY		
GALORE.		
NT, 5TH		
רווס, ווי		
t-		
SITE NO-54	4, SY NO-12	5 -1,
obana ha	lli,bangal	ORE,WA
0-01-2020		
RUKMINI		
e Architec	t/ License E	Engineer

Online

p b